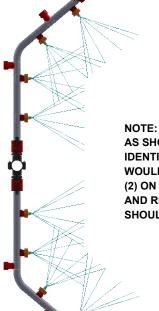
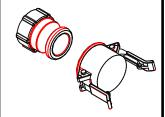
## UNI-SPRAY SYSTEMS INC.



NOTE: THIS RISER CONFIGURATION AS SHOWN CONSISTS OF (2) IDENTICAL RISER SECTIONS, AND WOULD REQUIRE A QUANTITY OF (2) ON THE RISER ORDER. NOZZLE AND RISER SUPPORT QUANTITIES SHOULD BE FOR JUST ONE RISER

#### OPTIONAL PLUGS A & DC



## **RISER WORKSHEET**

# GENERAL INFO STAGE NO: HEADER SIZE:

OPERATING PRESSURE:

PUMP CAPACITY: \_\_\_\_\_\_

TOTAL NO. OF RISERS PER STAGE:

## TANK INFO

TANK SIZE (LxWxH):

TANK CAPACITY USG (L):\_\_\_\_\_

## RISER INFO

RISER PIPE SIZE:

NOZZLE ASSY. PART #: \_\_\_\_

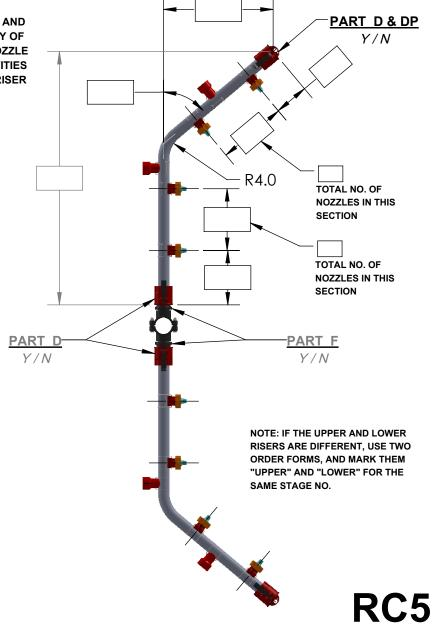
TOTAL NO. OF NOZZLES PER RISER:

NO. OF RISER SUPPORTS PER RISER:

TOTAL NO. OF RISERS OF THIS TYPE FOR THIS ORDER INCLUDING SPARE:

DATE:

NOTES:



CUSTOMER: _		
ADDRESS:		
CONTACT:	 	

PHONE #: \_\_\_\_\_\_ FAX #: \_\_\_\_\_ E-MAIL ADDRESS: ni - Spray Uni-Spray Systems Inc. 65 Heroux Devtek Drive Cambridge, ON N3E 0A7

Creating Industry 1-877-236-0204 Standards Worldwide E: info@uni-spray.com